BROWN ELEMENTARY

2023-2024 SCHOOL PERFORMANCE PLAN



Student Success Goal

Based on Nevada Academic Content Standards and our Essential Standards for English Language Arts (ELA), Math, and Science, our goal is to continue to increase grade level growth in all grade levels as measured by 85% of students meeting the grade level guarterly SMART goals.

To support students to achieve this goal, we will:

- 1. During professional learning days, discuss our quarterly ELA, Math, and Science SMART goal data as a whole staff and decide next steps based on student data.
- 2. GTM's (Grade Level Teams) meet weekly to discuss student data and Tier 1 instruction and Tier 2 supports.
- 3. MTSS (Multi-Tiered Systems of Support) Team meets weekly to ensure the MTSS process is monitoring student growth and Tier 3 supports are in place.

Student, Staff, and Family Partnerships Goal

Based on our student climate data 21/22, and our 22/23 climate and school-wide SMART goal data, our goal is to increase our student self-management of emotion by improving self-management growth in all grade levels as measured by 85% of students meeting the school-wide behavior quarterly SMART goal.

To support students and families to achieve this goal, we will:

- 1. Continue to teach and practice the Zones of Regulation and our Behavior Standards.
- 2. Discuss our Quarterly SEL/Behavior SMART goal data as a whole staff to decide next steps.

Resources for Parents and Families

Quick Tips for Parents and Families

Resource Links

Get involved!. Check out our website:

https://www.washoeschools.net/brown Contact our PTO President: brownptopresident@gmail.com and/or our front office staff for information about volunteering with our school 775-851-5600.

Stay connected! Let the front office know if your phone number, email or home address has changed.

Know your child's teachers! We are here to support your child's learning journey.

Infinite Campus Parent Portal

See your child's grades, assignments, attendance information and important updates

www.washoeschools.net/ICparent

Family Resource Centers

Basic needs assistance, resource referrals, and help with accessing services like SNAP www.washoeschools.net/FRC

Care Solace

Free and confidential help to access mental health care providers in your community www.washoeschools.net/Care

Brown Elementary





OUR WCSD PROMISE

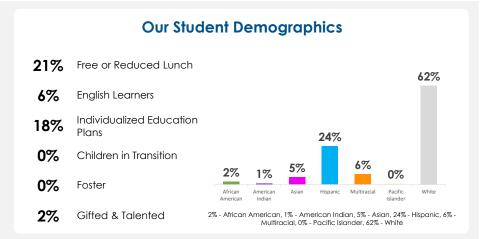
We will know every student by NAME, STRENGTH AND NEED so they graduate prepared for the future they choose and we will deliver on this promise in partners and community.

FAMILIES and COMMUNITY.



Total Enrollment

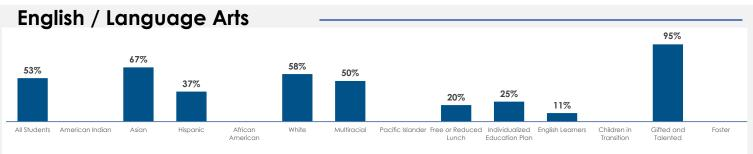
666



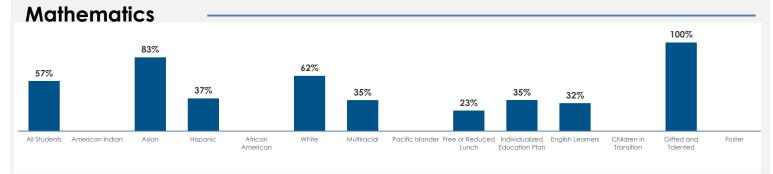


Smarter Balanced Assessment Percent Achieving 'At or Above' Standard

smarter BALANCED



English / Language Arts: Percentage achieving "At or Above" standard (2022-2023): 53% - All Students, * - American Indian, 67% - Asian, 37% - Hispanic, * - African American, 58% - White, 50% - Multiracial, * - Pacific Islander, 20% - Free or Reduced Lunch, 25% - Individualized Education Plan, 11% - English Learners, * - Children in Transition, 95% - Gifted and Talented, * - Foster



Mathematics: Percentage achieving "At or Above" standard (2022-2023): 57% - All Students, * - American Indian, 83% - Asian, 37% - Hispanic, * - African American, 62% - White, 35% - Multiracial, * - Pacific Islander, 23% - Free or Reduced Lunch, 35% - Individualized Education Plan, 32% - English Learners, * - Children in Transition, 100% - Gifted and Talented, * - Foster



36%

Percentage of students achieving 'At or Above' Standard



14%

Percentage of students missing 10% or more of school days

Scan to see more data!



^{*} Data are intentionally left blank when the student population that makes up the data point are less than 10 (N < 10).